# How to Paint with Drama and Intensity: Unleash the Power of Color and Light

Are you ready to take your painting to the next level? In this comprehensive guide, we'll delve into the secrets of painting with drama and intensity. You'll learn how to use color, light, and composition to create breathtaking works of art that will captivate and inspire.



intensity by Ellie Taylor





#### **Chapter 1: The Power of Color**

Color is one of the most powerful tools in a painter's arsenal. It can be used to create a wide range of emotions, from joy and excitement to sadness and anger.

When choosing colors for your painting, it's important to consider the following:

- **Hue:** The pure color, such as red, blue, or yellow.
- Saturation: The intensity of the color, from dull to vibrant.

• Value: The lightness or darkness of the color, from black to white.

By understanding how to use color effectively, you can create paintings that are both visually appealing and emotionally resonant.

#### **Chapter 2: The Importance of Light**

Light is essential for creating drama and intensity in your paintings. It can be used to highlight and shadow, create depth and dimension, and add a sense of atmosphere.

When painting, it's important to consider the following:

- Direction of light: Where is the light coming from in your painting?
- Quality of light: Is the light harsh or diffused? Natural or artificial?
- Color of light: The color of light can affect the overall mood and tone of your painting.

By understanding how to use light effectively, you can create paintings that are both realistic and emotionally evocative.

#### **Chapter 3: The Elements of Composition**

Composition is the arrangement of elements in a painting. It can be used to create a sense of balance, harmony, and visual interest.

When composing your painting, it's important to consider the following:

**Focal point:** The main area of interest in your painting.

- Value contrast: The difference in lightness or darkness between different areas of your painting.
- Color contrast: The difference in color between different areas of your painting.
- Line and shape: The use of lines and shapes to create visual interest and movement.

By understanding the elements of composition, you can create paintings that are both visually appealing and structurally sound.

#### **Chapter 4: Putting It All Together**

Now that you have a basic understanding of color, light, and composition, it's time to put it all together and start painting with drama and intensity.


Here are a few tips to help you get started:

- Use a limited color palette. This will help to create a sense of unity and focus in your painting.
- Use strong values. This will help to create contrast and depth in your painting.
- Pay attention to composition. Make sure that your painting has a strong focal point and a sense of balance.
- Don't be afraid to experiment. The best way to learn is to try new things and see what works.

With a little practice, you'll be able to create paintings that are full of drama and intensity. So what are you waiting for? Start painting today!

Painting with drama and intensity is a skill that can be learned and mastered with practice. By understanding the power of color, light, and composition, you can create paintings that are both visually appealing and emotionally resonant.


So what are you waiting for? Start painting today and unleash the artist within!



Vibrant Watercolours: How to paint with drama and


intensityby Ellie Taylor★ ★ ★ ★ ▲4.1 out of 5Language: EnglishFile size: 283614 KBScreen Reader : SupportedPrint length: 128 pages





### Escape to Sunrise Cottage: A Captivating Read You Won't Want to Miss

Are you ready for a heartwarming escape? Step into the enchanting world of Sunrise Cottage, where love, loss, and redemption intertwine in a captivating...



## Flipping the Switch on Technology: A Life-Changing Guide to Mindful Use

In the digital age, technology has become an indispensable part of our lives. We rely on it for work, communication, entertainment, and...